





## Introducing Treehouse Time!

*BOZ Treehouse Time!* encourages young children to discover God's world through play-based, faith-focused activities. The interactive learning experiences will help children know and love God.

Because many younger children are not enrolled in a formal program for learning, MOPPETS is their "school." Ideas and activities in *Treehouse Time!* are developmentally appropriate for children under the age of 6. This includes the selective use of interactive media to extend children's active engagement as they explore, create, learn and imagine.

Young children gain a great deal of security from routine, so develop a logical pattern that can be used for each session, even if adult leaders rotate.

The lesson elements are designed to be flexible, so feel free to establish a routine that works best for your group.

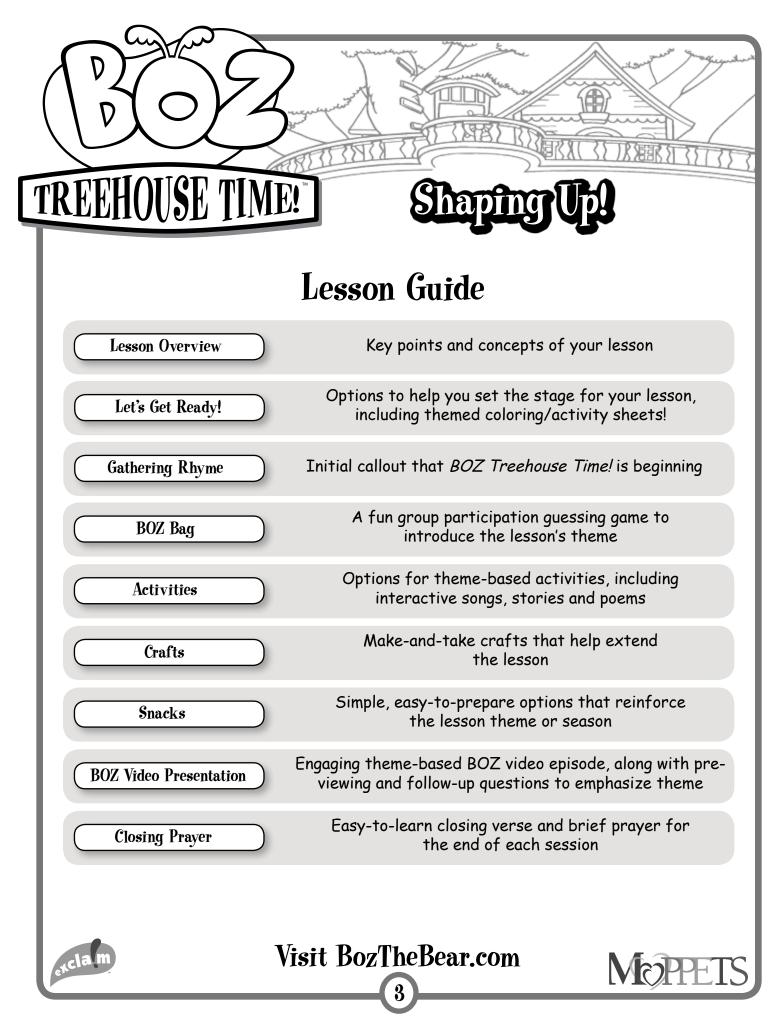
For example, after children are checked in, you might follow this plan:

\* After the children have arrived, say "It's *Treehouse Time!* Come and sit down in front of me on the rug."

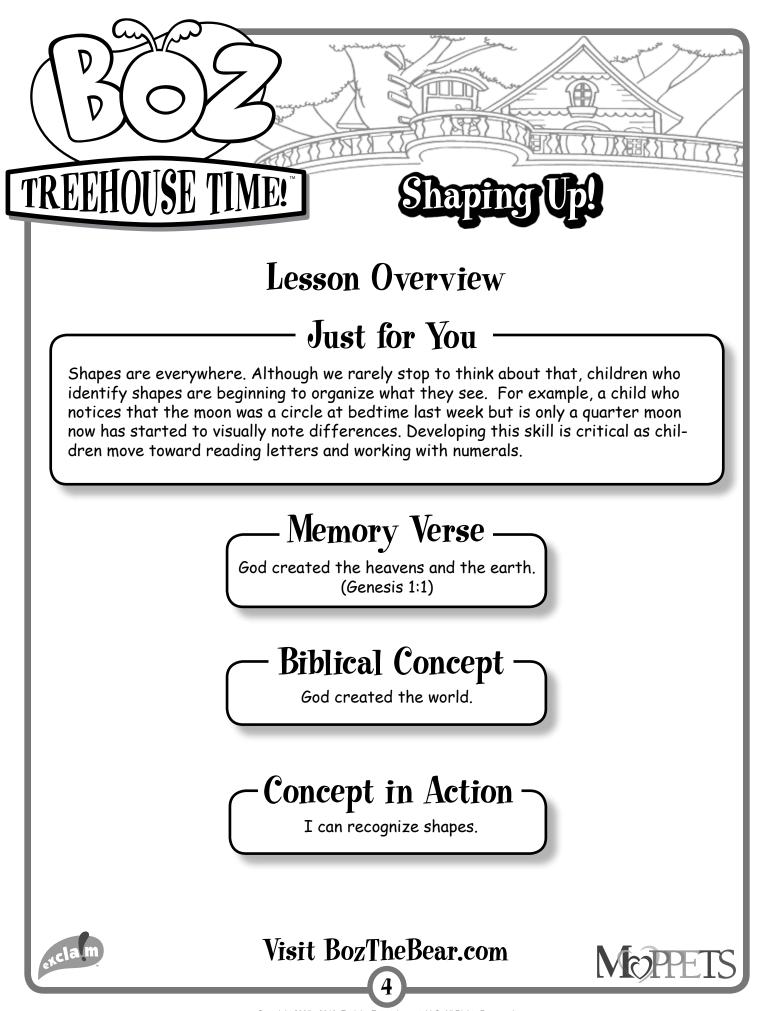
- \* Look in the BOZ bag. Use children's responses to extend the conversation about the object or theme. Introduce the memory verse during this opening discussion.
- \* Do the activity rhyme.
- \* Show the video.
- \* Do a craft.
- \* Children float back into free play after completing the craft.
- \* Pray and then serve the snack.
- \* Do the activity rhyme.
- \* Read a book.
- \* Say the closing prayer.
- \* End with the BOZ Treehouse Time! rhyme.

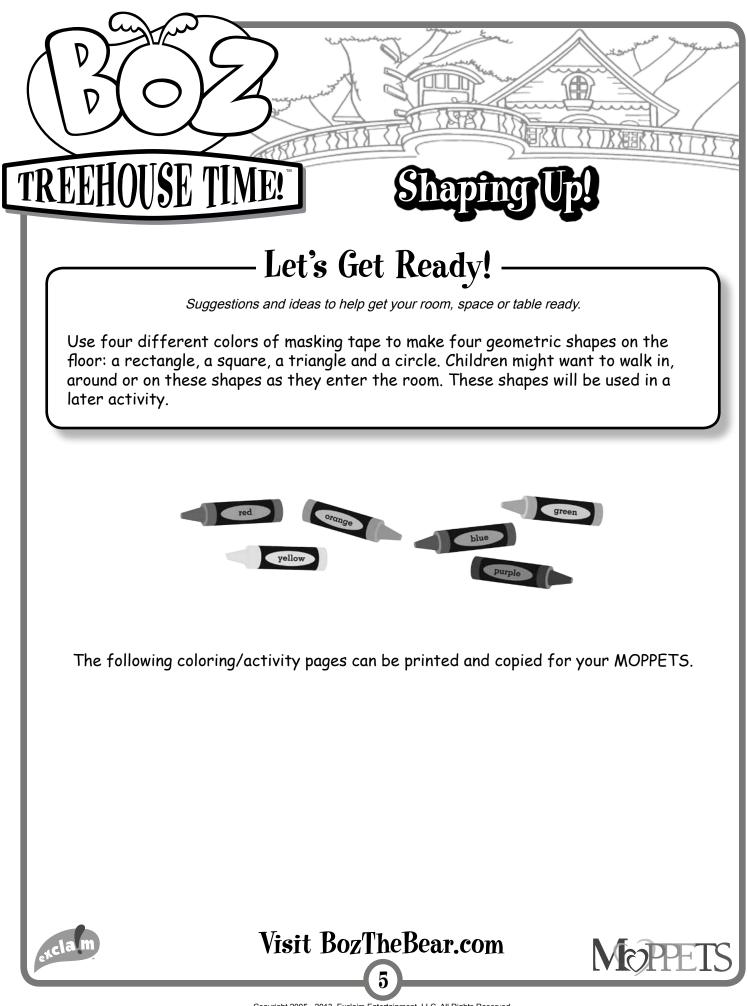






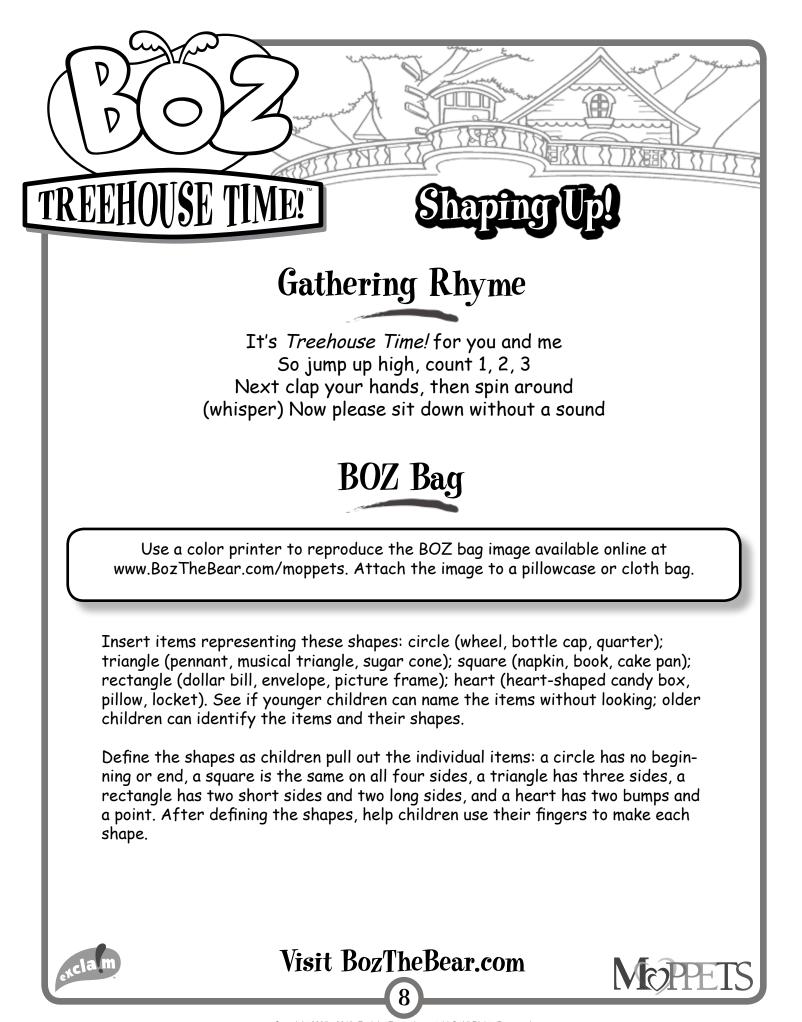
Copyright 2005 - 2013 Exclaim Entertainment, LLC. All Rights Reserved. BOZ, EXCLAIM, WOWIEBOZOWEE, and related names, logos, slogans, and characters are trademarks and service marks of Exclaim Entertainment, LLC.





# Name: **A Houseful of Shapes** Houses are full of shapes. How many can you find? How many squares? How many rectangles? How many circles? How many triangles? God created the heavens and the earth. (Genesis 1:1) Visit BozTheBear.com 6





Copyright 2005 - 2013 Exclaim Entertainment, LLC. All Rights Reserved. BOZ, EXCLAIM, WOWIEBOZOWEE, and related names, logos, slogans, and characters are trademarks and service marks of Exclaim Entertainment, LLC





## Activities

#### Option 1: The Shapes (Song)

Walk on the shapes taped on the floor while singing these verses to the tune of "Mary Had a Little Lamb."

I can walk a rectangle Rectangle Rectangle I can walk on two long sides Then on two short sides

I can hop around and round Round and round Round and round I can hop around and round A circle never ends

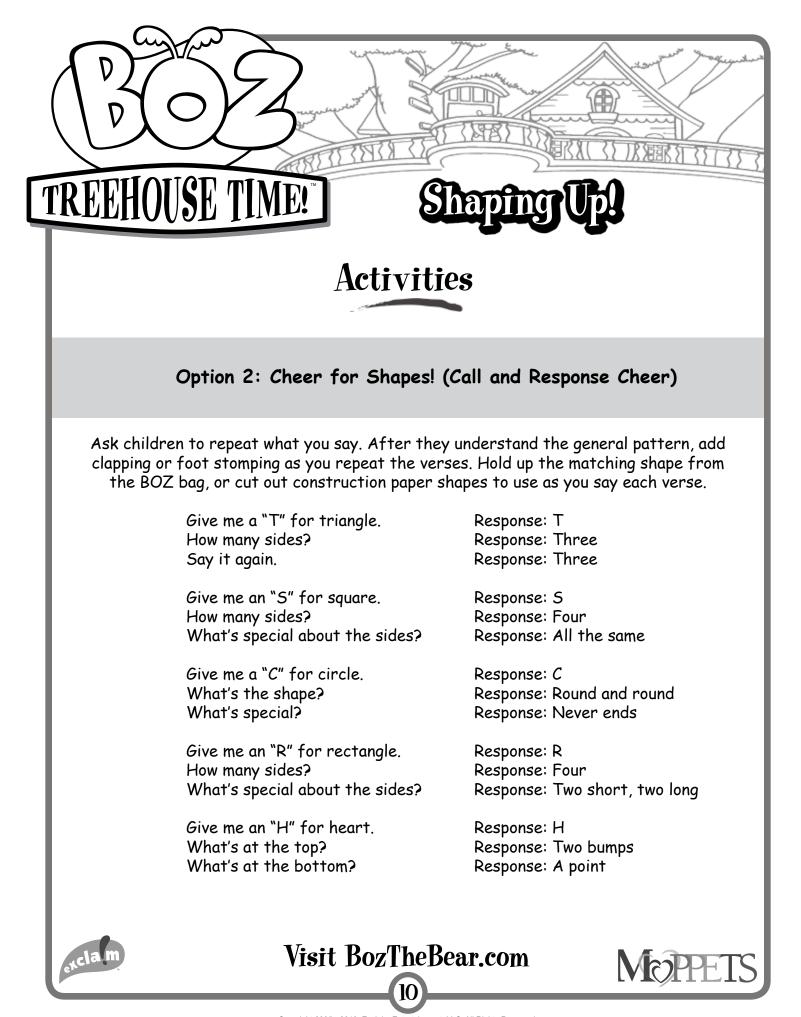
(Whisper) I tiptoe a triangle Triangle I tiptoe a triangle It always has three sides

I can jump around a square Around a square Around a square I can jump around a square The sides all look the same













#### Option 3: A Shape Story (Interactive Story)

As you read aloud, ask children to identify the shapes you hold up. By the end of the story, they will be able to join you in the refrain. To accompany this story, reuse the construction paper shapes from earlier in this lesson.

BOZ, Drew and Gracie wanted to play hide and seek. This would be a special game: They were going to hide behind shapes. As they found hiding places, BOZ called out,

"Circle, triangle, rectangle, square Shapes surround us everywhere. Ready or not, here I come."

Gracie hid behind a vehicle with four shapes like this. (Hold up circle.) BOZ saw Gracie's feet peeking from behind a round tire. Where did Gracie hide?

Drew hid behind a large building with two long sides and two short sides. (Hold up rectangle.) What shape did Drew hide behind? BOZ walked around the big house and found Drew. "Let's play again," said BOZ. The children ran to hide behind other shapes. Buster the dog was splashing in a wading pool that was this shape. (Hold up circle.) Drew didn't want to get wet, so he hid behind the playhouse, which was this shape. (Hold up square.)

Gracie crawled into the tepee, which was this shape. (Hold up triangle.)

BOZ started to say his shape rhyme: "Circle, triangle, rectangle, square Shapes surround us everywhere. Ready or not, here I come," said BOZ.

BOZ found Drew right away. But he couldn't find Gracie. BOZ looked behind a bush that was this shape. (Hold up circle.) He looked behind a tall tree that was this shape. (Hold up triangle.) He even looked behind a box in the garage that was this shape. (Hold up square.) Where was Gracie? Soon, BOZ heard a giggle. He knew where Gracie was hiding. She was inside — what is this shape? (Hold up triangle.) She was inside the tepee.

As Gracie crawled out, she said, "That was fun. And BOZ, I liked your rhyme." "Let's play again," said Drew. "But this time, BOZ, it's your turn to hide."

The children started to say the rhyme: "Circle, triangle, rectangle, square Shapes surround us everywhere. Ready or not, here we come."

BOZ didn't immediately search for a hiding place. Instead, he looked down at his large green body. It would be hard to fit into a hiding place. Where would you suggest BOZ hide?







#### **Option 5: God Made Shapes (Poem)**

God fills our world with many shapes I see them everywhere A rectangle and circle, too He even made a square

But if I see a great big heart Reminding me of love That's when I often think of God Who loves me from above



#### **Option 4: Roll a Shape** (Shape Creation)

Sit on the floor with the children. Roll a ball of yarn to one child. Ask the child to wrap the yarn around his/her foot to anchor it and then roll the ball to the child whose name you call out next. Call out the names of children so that the yarn makes a triangle. Point out the three sides of the triangle. Rewrap the yarn ball and continue the game to make a circle, which will connect all the children. Follow with a rectangle and a square, if desired.

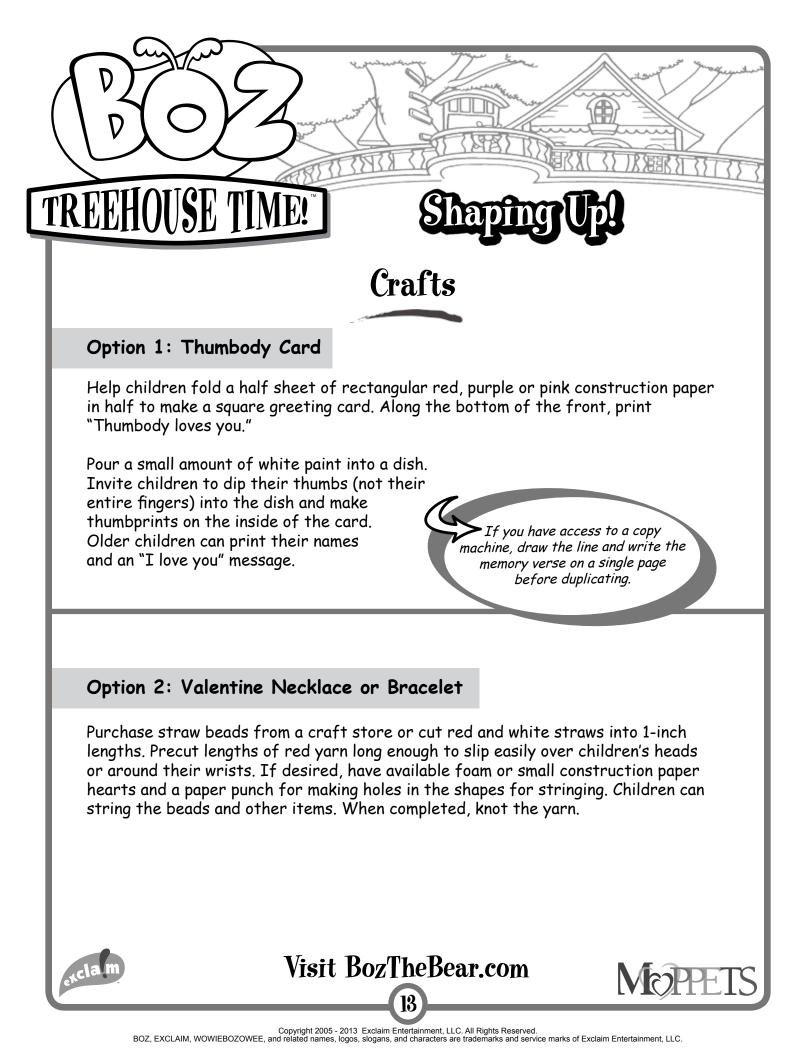
### Option 6: Follow a Shape (Shape Walk)

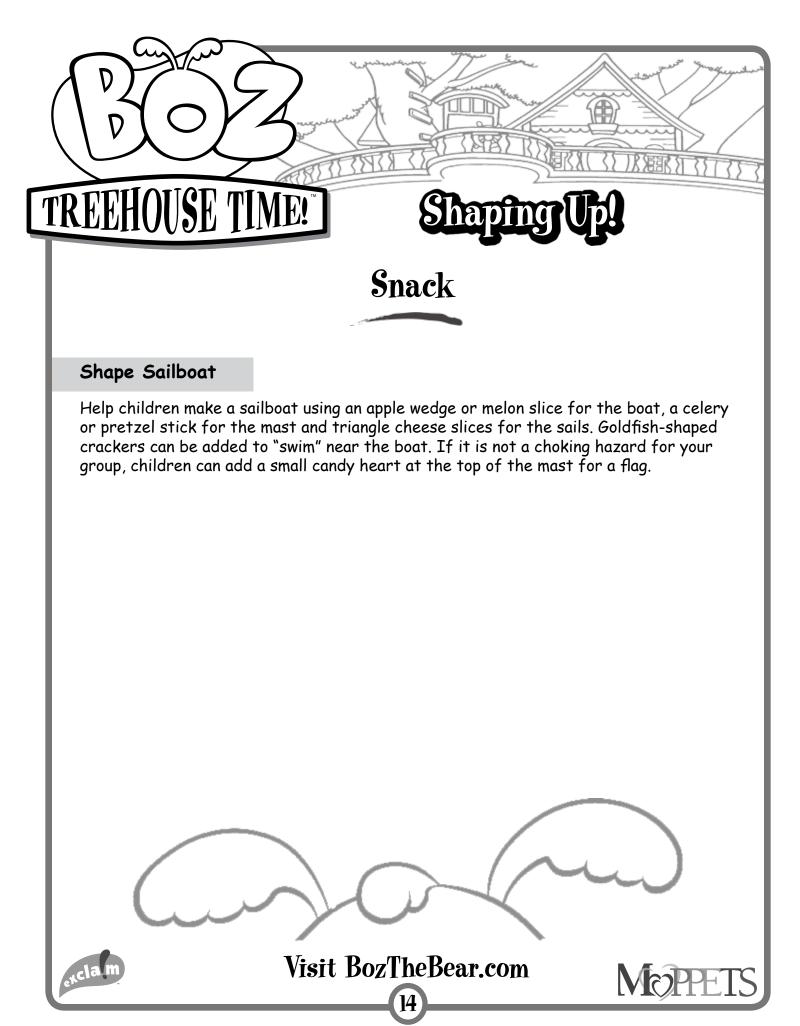
In advance, lay clean, round margarine lids in a path from your MOPPETS room to another area of the building. (Let others in the building know what you are doing so they don't pick up the lids.) Then, have the children form a line and follow the circles out the door, asking the MOPPETS leader at the end of the line to collect the lids as you walk. Point out additional shapes as you walk through the hallways. Set up other shape paths in the building, using construction paper rectangles, triangles and squares as desired. Older children might want to follow a shape path using hexagons, ovals or diamonds.


> As you plan your "shape walk" path, avoid going near the MOPS meeting room. This will prevent "mom sightings," which may lead to unintended flare-ups of separation issues. Also, plan to end the walk at the office of the pastor or other ministry leader. (Of course, arrange this in advance.) This is an ideal way to introduce children to church staff.













Copyright 2005 - 2013 Exclaim Entertainment, LLC. All Rights Reserved. BOZ, EXCLAIM, WOWIEBOZOWEE, and related names, logos, slogans, and characters are trademarks and service marks of Exclaim Entertainment, LLC.



BOZ Treehouse Tunes #2 "I See Shapes" (1:44)







Copyright 2005 - 2013 Exclaim Entertainment, LLC. All Rights Reserved. BOZ, EXCLAIM, WOWIEBOZOWEE, and related names, logos, slogans, and characters are trademarks and service marks of Exclaim Entertainment, LLC.